FULL PAPER

Studies Towards the Total Synthesis of Epothilones: Asymmetric Synthesis of the Key Fragments

Dieter Schinzer,* Anja Limberg and Oliver M. Böhm

Abstract: Members of a new class of macrolide—the so-called epothilones (1)—showing a taxol-like biological activity have recently been isolated. A convergent approach to 1 is presented, and the asymmetric syntheses of the three key intermediates 3, 4, and 8 are reported.

In addition, a strong

immune suppression in human cells has been reported.^[3] The

spectrum is very close to that of taxol, and both compounds probably compete for

the same receptor and replace each other.

They are "equipotent" in in vitro tests, show

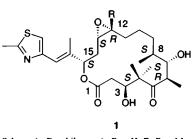
activity

biological

Keywords asymmetric syntheses + epothilones + macrolides + natural products

Introduction

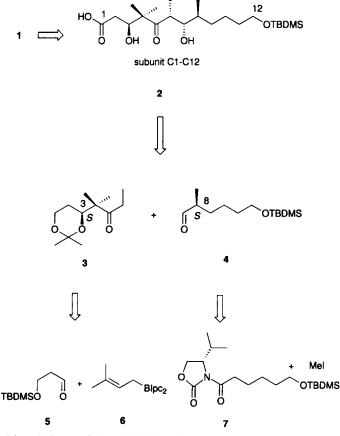
Very recently, a new class of macrolide, the so-called epothilones (1, Scheme 1), was isolated by Höfle et al.^[1, 2] These compounds show a striking stabilizing effect on the polymerization of microtubules and are very active against mouse leukemia cell lines.



Scheme 1. Epothilones. A: R = H, B: R = Me.

similar kinetics and provide closely similar microscopic pictures of microtubule structure and cell damage.^[1] There is a major difference in their effect on cell lines showing multiple drug resistance; epothilones are between about 2000 and 5000 times more active than taxol in these experiments.^[2, 4]

In this full paper we wish to report our efforts focusing on the total synthesis of epothilones 1. Following our retrosynthetic analysis, 1 can be split into three major fragments—3, 4 and 8 (Schemes 2 and 3): 3 and 4 can be coupled through a stereoselective aldol reaction to provide subunit 2. Key intermediate 8 is obtained from the same starting material as intermediate 3 by employing a Sharpless resolution to obtain the optically active allyl alcohol 11.

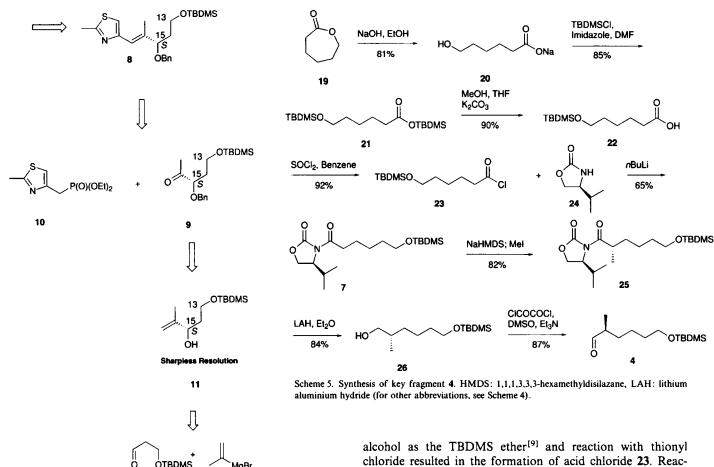


Scheme 2. Retrosynthetic analysis for key fragments 3 and 4.

Results and Discussion

Starting from propane-1,3-diol, 3-(*tert*-butyldimethylsilyloxy)propanal (5) was obtained in two steps by monosilylation and Swern oxidation (Scheme 4).^[5, 6] Reaction with (-)-Ipc₂Bprenyl, prepared in situ, yielded the functionalized homoallylic alcohol 15 in 95% *ee* with the correct absolute configuration.^[7]

[*] Prof. Dr. D. Schinzer, Dipl.-Chem. A. Limberg, O. M. Böhm Institut für Organische Chemie der Technischen Universität Braunschweig Hagenring 30, D-38106 Braunschweig (Germany) Fax: Int. code + (531) 391-5386 e-mail: d.schinzer@tu-bs.de



Scheme 3. Retrosynthetic analysis for key fragment 8.

5

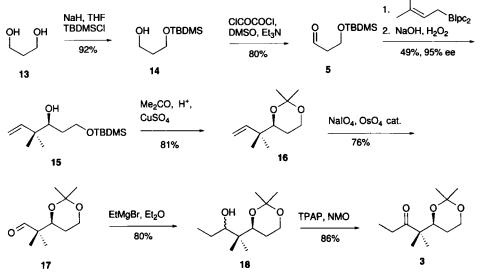
Deprotection of **15** followed by protection as the acetonide **16**, oxidative cleavage of the double bond, Grignard addition and final oxidation with TPAP/NMO^[8] gave key fragment **3** in high overall yield.

12

Key aldehyde 4 was synthesized starting from ω -caprolactone (19) (Scheme 5). Lactone-opening, protection of the resulting

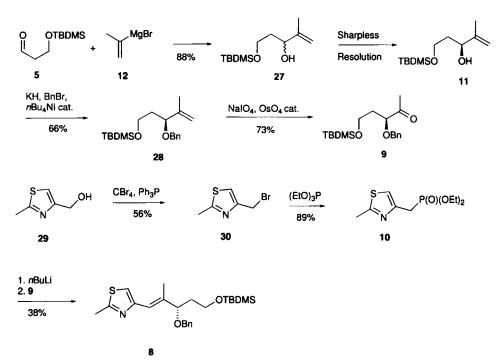
alcohol as the TBDMS ether^[9] and reaction with thionyl chloride resulted in the formation of acid chloride 23. Reaction of 23 with oxazolidinone 24 generated amide 7,^[10] which was alkylated with methyl iodide by using the Evans protocol to provide compound 25.^[11] Cleavage of the chiral auxiliary with LAH and reoxidation to the α -chiral aldehyde 4 under Swern conditions provided the desired key fragment 4.

Subunit 8 was synthesized from compound 5, the same starting material as for the synthesis of key fragment 3 (Scheme 6). Addition of propenyl Grignard reagent 12 gave the functionalized allylic alcohol 27 in high yield.^[12] Sharpless resolution provided alcohol 11 with the desired (S) configuration in 80% $ee.^{[13-15]}$ Benzylation followed by



Scheme 4. Synthesis of key fragment 3. TBDMS: tert-butyldimethylsilyl, Ipc: isopinocampheyl, TPAP: tetrapropylammonium perruthenate(vII), NMO: 4-methylmorpholine N-oxide.

oxidative cleavage of the double bond with NaIO₄/OsO₄ gave methyl ketone 9. Thiazole derivative 29 was synthesized in a straightforward way, by condensation of cysteine methyl ester hydrochloride with acetaldehyde and dehydrogenation with manganese dioxide.^[16] Compound 29 was transformed into bromide 30.[17] An Arbuzov reaction then gave phosphonate 10.^[18] Deprotonation of phosphonate 10 with nBuLi and reaction with methyl ketone 9 under Horner-Emmons conditions^[19] yielded the desired trisubstituted olefin 8 as a single stereoisomer. The olefin configuration in 8 was unambiguously confirmed by NOE experiments.[1, 20]



Scheme 6. Synthesis of key fragment 8.

Conclusion

We have used a convergent approach to synthesize the desired key intermediates 3, 4 and 8 for the cytotoxic macrolides epothilone A and B (Scheme 1). Starting with very simple compounds, we obtained important precursors enantiomerically pure with good overall yield. The final step in this total synthesis of epothilones, the coupling of fragments 3, 4 and 8, is under investigation and will be reported in due course.

Experimental Section

High-resolution mass spectra were obtained on Finnigan MAT 312 and MAT 8430 spectrometers (reference PFK, peak matching method, accuracy ± 2 ppm). IR spectra were recorded on Perkin-Elmer 580, FT 1710 and Nicolet 320 FT-IR spectrometers. UV spectra were recorded on a Hewlett-Packard 8452 A spectrometer. NMR spectra were recorded on Bruker AC 200, AM 400 and DMX 600 spectrometers. All organometallic reactions were performed under nitrogen, and pure products were obtained after flash chromatography on Merck silica gel 60 (40–63 μ m). Additions were carried out by means of a syringe pump. Optical rotations were recorded with a Perkin Elmer 241 polarimeter. GC analysis was performed with a Macherey-Nagel column (50 m, OV 1) on a Dani 86.10 HT GC.

(S)-1-(tert-Butyldimethylsilyloxy)-4,4-dimethylhex-5-en-3-ol (15): 3-Methyl-1,2-butadiene (500 mg, 7.34 mmol, 1 equiv) was slowly added to a cooled suspension - 25 °C) of Ipc₂BH (7.34 mmol), derived from (-)-α-pinene [99%, 97% ee], in THF (2.6 mL). The reaction mixture was stirred at that temperature for 6 h. The THF was evaporated at RT (14 mm Hg/1 h and 0.5 mm Hg/2 h), and the crude product was dissolved in ether (10 mL). The solution was cooled to -78 °C, and aldehyde 5 (1.382 g, 7.34 mmol, 1 equiv) added. The mixture was stirred for 12 h at -- 78 °C and warmed to RT. The reaction mixture was guenched with 3N NaOH solution (10.7 mL) and 30% H_2O_2 solution (4.4 mL) and refluxed for 2 h. The organic layer was washed with water (15 mL) and brine (25 mL), and dried over MgSO4. The solvent was removed, and the crude product purified by flash chromatography (ether: pentane = 1:2) to yield alcohol 15 as a colourless oil (922 mg, 49%, 95% ee), $[\alpha]_{D}^{20} = -1.6$ (c = 1.0, CHCl₃). The enantiomeric excess (ee) was determined by GC analysis of the diastereomeric esters formed with (1R)-(-)-camphanic chloride. The absolute configuration of 15 was determined by the method of Mosher [14.15]. IR (film): $\tilde{v}_{max} = 3512$ (m), 2958 (s), 2931 (s), 2859 (s), 1638 (w), 1473 (m), 1257 (m), 1086 (s), 837 (s), 777 (m) cm⁻¹; ¹H NMR (400 MHz, CDCl₃): $\delta = 5.86$ (dd, ${}^{3}J = 17.4$ Hz, ${}^{3}J = 11.0$ Hz, 1 H, H-5), 5.02 (dd, ${}^{3}J = 11.0$ Hz, $^{2}J = 1.5$ Hz, 1 H, H-6), 5.00 (dd, $^{3}J = 17.4$ Hz, $^{2}J = 1.5$ Hz, 1 H, H'-6), 3.89-3.74 (m, 2 H, H-1), 3.51 (dd, ${}^{3}J = 10.2$, 1.6 Hz, 1 H, H-3), 3.19 (br s, 1 H, OH), 1.66 - 1.48 (m, 2H, H-2), 1.01 (s, 3H), 1.00 (s, 3H, C4-(CH₃)₂), 0.88 (s, 9H, SitBu), 0.06 (s, 6H, Si(CH₃)₂); ¹³C NMR (100 MHz, CDCl₃): $\delta = 145.69$ (d), 112.27 (t), 78.52 (d), 63.29 (t), 41.19 (s), 33.39 (t), 25.89 (q), 22.85 (q), 22.43 (q), 18.17 (s), -5.52 (q); MS (70 eV, EI): m/z (%): 201 (3) [M⁺ - tBu], 189 (37), 131 (50), 109 (100), 105 (41), 101 (34), 89 (37), 75 (92) [HOSi(CH₃)₂], 73 (52), 67 (35); HRMS (EI): calcd for C₁₀H₂₁O₂Si [M⁺ - tBu] 201.1311, found 201.131.

(S)-4-(1,1-Dimethylallyl)-2,2-dimethyl-[1,3]di-

oxane (16): Anhydrous CuSO₄ (400 mg, 2.51 mmol, 2.3 equiv) was added to a solution of alcohol 15 (278 mg, 1.08 mmol) in acetone (13 mL). A solution (20 drops) of glacial acetic acid (0.1 mL) in CH₂Cl₂ (1 mL) was added. The mixture was stirred for 12 h at RT, poured into a saturated solution of NaHCO₃ (30 mL) and extracted with ether (30 mL). The organic layer was dried over MgSO4, and the solvent was removed under reduced pressure. The crude product was purified by flash chromatography (ether:pentane = 1:2) to yield the acetonide 16 (161 mg, 81 %) as a colourless oil; $[\alpha]_D^{20} = -1.7$ $(c = 1.0, \text{ CHCl}_3); \text{ IR (film): } \tilde{v}_{max} = 3084 \text{ (w)},$ 2966 (s), 2866 (s), 1640 (w), 1381 (s), 1271 (m), 1197 (s), 1159 (m), 1107 (s), 973 (m), 855 (m) cm⁻¹; ¹HNMR (400 MHz, CDCl₃): $\delta = 5.91 - 5.84$ (m, 1 H, H-2'), 4.98-4.94 (m, 2H, H-3'), 3.93-3.86 (m, 1H), 3.83-3.78 (m, 1 H, H-6), 3.51 (dd, ${}^{3}J = 11.7$, 2.6 Hz, 1 H, H-4),

1.65 – 1.50 (m, 1 H, H-5), 1.40 (s, 3 H), 1.35 (s, 3 H, C2-(CH₃)₂), 1.32 – 1.24 (m, 1 H, H'-5), 0.97 (s, 3 H), 0.96 (s, 3 H, C1'-(CH₃)₂); ¹³C NMR (100 MHz, CDCl₃): $\delta = 145.10$ (d), 111.88 (t), 98.19 (s), 75.32 (d), 60.10 (t), 39.97 (s), 29.80 (q), 25.88 (t), 22.86 (q), 22.45 (q), 19.11 (q); MS (70 eV, EI): m/z (%): 184 (0.003) [M^+], 169 (14), 115 (100), 109 (36), 81 (14), 73 (15), 67 (20), 59 (54), 57 (22), 43 (35): HRMS (EI): calcd for C₁₀H₁₇O₂ [M^+ – CH₃] 169.1229, found 169.122.

(S)-2-(2,2-Dimethyl-[1,3]dioxan-4-yl)-2-methylpropionaldehyde (17): Aqueous phosphate buffer (pH 7, 14 mL) was added to a solution of 16 (286 mg, 1.55 mmol) in THF (18 mL). OsO4 solution (2.5% in tert-butanol; 400 µL, 31 µmol, 0.02 equiv) was then added to the vigorously stirred reaction mixture. After 10 min NaIO₄ (996 mg, 4.66 mmol, 3 equiv) was added in portions over a period of 20 min. The mixture was stirred at RT, and after 24 h and 48 h another two portions of NaIO4 (332 mg, 1.55 mmol, 2 × 1.0 equiv) were added. After 55 h the layers were separated, the aqueous phase was extracted twice with ether (30 mL), the combined organic layers were dried with MgSO4, and the solvent was removed under reduced pressure. The crude product was purified by flash chromatography (ether: pentane = 1:1) to give aldehyde 17 (221 mg, 76%) as a colourless oil; + 10.7 (c = 1.0, CHCl₃); IR (film): $\tilde{v}_{max} = 2991$ (s), 2940 (s), 2876 (s), 2707 [x]²⁰ (m), 1726 (s), 1468 (m), 1382 (s), 1273 (m), 1199 (s), 1107 (s), 970 (m), 854 (m) cm⁻¹: UV/Vis (CH₃CN): $\lambda_{max}(Igc) = 202 \text{ nm}$ (2.7): ¹H NMR (400 MHz. C₆D₆): $\delta = 9.55$ (s, 1 H, H-1), 3.98 - 3.91 (m, 2 H, H-6'), 3.84 (ddd, J = 11.8, 5.5, 1.9 Hz, 1 H, H-4'), 1.71 – 1.60 (m, 1 H, 1 H-5'), 1.40 (s, 3 H, C 2'-CH₃), 1.37 – 1.32 (m, 1 H, 1 H-5'), 1.31 (s, 3 H, C2'-CH'₃), 1.04 (s, 3 H), 0.99 (s, 3 H, H-3 and C2-CH₃); 13 C NMR (100 MHz, CDCl₃): $\delta = 206.09$ (d), 98.43 (s), 72.94 (d), 59.75 (t), 48.84 (s), 29.57 (q), 25.57 (t), 18.96 (q), 18.62 (q), 16.46 (q); MS (70 eV, E1): m/z (%): 171 (4) $[M^+ - CH_3]$, 133 (27), 105 (52), 75 (100); HRMS (EI): calcd for C₉H₁₅O₃ $[M^+ - CH_3]$ 171.1021, found 171.102.

(3RS)-2-((4S)-2,2-Dimethyl-[1,3]dioxan-4-yl)-2-methylpentan-3-ol (18): A solution of EtMgBr (3m in ether; 528 µL, 1.58 mmol, 1.1 equiv) was added to a solution of aldehyde 17 (268 mg, 1.44 mmol) in ether (4 mL) at 0 °C. The mixture was stirred for 2 h at 0 °C, warmed up to RT and stirred for 1 h. The mixture was quenched with a saturated solution of NH₄Cl (30 mL) and extracted twice with ether (30 mL). The combined organic layers were dried over MgSO4, and the solvent was removed under reduced pressure. The crude product was purified by flash chromatography (ether: pentane = 1:1) to yield pure alcohol 18 (251 mg, 80%) as a colourless oil. Diastereomer a: IR (film): $\tilde{v}_{max} = 3484$ (s), 2967 (s), 2939 (s), 2877 (s), 1468 (m), 1381 (s), 1273 (m), 1199 (s), 1100 (s), 973 (s), 856 (m) cm⁻¹; UV/Vis (CH₃CN): $\lambda_{max}(lg\epsilon) = 202 \text{ nm} (2.7); {}^{1}\text{H NMR} (400 \text{ MHz}, C_6D_6): \delta = 3.70 - 3.59 \text{ (m, 3 H, H-4)}$ and H-6'), 3.37 (brd, ³J = 10.3 Hz, 1 H, H-3), 2.85 (brs, 1 H, OH), 1.62-1.30 (m, 3H, H-4 and H-5'), 1.41 (s, 3H), 1.29 (s, 3H, C2'-(CH₃)₂), 1.14 (t, ${}^{3}J = 7.2$ Hz, 3H, H'-5), 1.01 (s, 3 H), 0.65 (s, 3 H, H-1 and C2-CH3), 0.97-0.92 (m, 1 H, H'-5'); 13C NMR (100 MHz, C_6D_6): $\delta = 98.41$ (s), 79.95 (d), 76.65 (d), 60.10 (t), 40.60 (s), 30.04 (q), 25.73 (t), 24.64 (t), 20.03 (q), 19.25 (q), 15.99 (q), 11.67 (q); MS (70 eV, EI): m/z (%): 216 (0.08) [M⁺], 201 (17), 141 (17), 129 (16), 115 (100), 89 (18), 83 (54), 70 (19), 59 (93), 57 (41), 43 (33).

FULL PAPER

Diastercomer **b**: IR (film): $\tilde{\nu}_{max} = 3508$ (s), 2966 (s), 2939 (s), 2877 (s), 1468 (m), 1381 (s), 1200 (s), 1100 (s), 967 (s), 853 (m) cm⁻¹; UV/Vis (CH₃CN): $\lambda_{max}(lg\epsilon) = 198$ nm (1.9), 226 nm (1.7); ¹H NMR (400 MHz, C_6D_6): $\delta = 3.66-3.53$ (m. 3H, H-4' and H-6'), 3.45 (brd, J = 9.1 Hz, 1 H, H-3), 3.31 (brs. 1 H, OH), 1.68-1.58 (m. 1 H, H-5'), 1.47-1.37 (m. 2 H, H-4), 1.35 (s, 3H, C2'-CH₃), 1.25 (t, ³J = 7.2 Hz, 3H, H-5), 1.22 (s, 3 H, C2'-CH'₃), 0.85 (s, 3H), 0.81 (s, 3H, H-1 and C2-CH₃), 0.83-0.78 (m, 1 H, H'-5'); ¹³C NMR (100 MHz, C_6D_6): $\delta = 98.57$ (s), 78.85 (d), 76.46 (d), 60.08 (t), 39.93 (s), 30.02 (q), 25.41 (t), 25.08 (t), 20.85 (q), 20.30 (q), 18.90 (q), 11.95 (a); MS (70 eV, E1): m/z (%): 216 (0.007) [M⁺], 201 (17), 141 (21), 129 (23), 115 (82), 89 (19), 83 (49), 70 (21), 59 (100), 57 (40), 43 (34); HRMS (E1): calcd for C₁₁H₂₁O₃ [M⁺ - CH₃] 201.1491, found 201.149.

(S)-2-(2,2-Dimethyl-[1,3]dioxan-4-yl)-2-methylpentan-3-one (3): A trace of 4 Å molecular sieves and NMO (66 mg, 0.48 mmol, 1.5 equiv) were added to a solution of alcohol 18 (70 mg, 0.32 mmol) in CH₂Cl₂ (5 mL). After the mixture had been stirred for 10 min. TPAP (6 mg, 16 µmol, 0.05 equiv) was added, and the mixture was stirred for an additional 4 h at RT. The solvent was removed under reduced pressure, and the crude product purified by flash chromatography (ether: pentane = 1:1) to yield ethyl ketone 3 (60 mg, 86%) as a colourless oil; $[\alpha]_{D}^{24} = +12.4 \ (c = 1.0, \text{CHCl}_3); \text{ IR (film)}: \tilde{v}_{max} = 2990 \ (s), 2973 \ (s), 2940 \ (s), 2877$ (m), 1707 (s), 1462 (m), 1381 (s), 1198 (s), 1106 (s), 971 (s), 855 (w) cm⁻¹; UV/Vis (CH₃CN): $\lambda_{max}(lg\epsilon) = 288 \text{ nm} (1.9)$; ¹H NMR (400 MHz, C₆D₆): $\delta = 3.90$ (dd, J = 11.7, 2.5 Hz, 1H, H-4'), 3.66 - 3.56 (m, 2H, H-6'), 2.34 - 2.23 (m, 2H, H-4), 1.52-1.43 (m, 1 H, H-5'), 1.41 (s, 3 H), 1.27 (s, 3 H, C2'-(CH₃)₂), 1.12 (s, 3 H), 0.90 (s, 3H, H-1 and C2-CH₃), 1.08 (t, J = 7.2 Hz, 3H, H-5), 0.89-0.84 (m, 1H, H'-5'); ¹³C NMR (100 MHz, C_6D_6): $\delta = 213.23$ (s), 98.42 (s), 74.18 (d), 59.82 (t), 50.44 (s), 31.70 (t), 30.03 (q), 25.55 (t), 20.97 (q), 19.35 (q), 19.04 (q), 8.16 (q); MS (70 eV, EI): m/z (%): 199 (24) $[M^+ - CH_3]$, 156 (28), 139 (23), 127 (9), 115 (41), 99 (14), 83 (48), 57 (100), 43 (41); HRMS (EI): calcd for $C_{11}H_{19}O_3 [M^+ - CH_3]$ 199.1334, found 199.133. Anal. caled for C12H13O3 (214.30); C 67.26%; H 10.35%, Found: C 67.21 %; H 10.08%.

Sodium 6-hydroxyhexanoate (20) was synthesized according to a procedure from Wulff et al. [9] starting from ω -caprolactone (19).

terr-Butyldimethylsilyl 6-(tert-butyldimethylsilyloxy)hexanoate (21): A mixture of the salt 20 (2.00 g, 13.0 mmol), DMF (25 mL), TBDMSCl (5.87 g, 38.9 mmol, 3 equiv) and imidazole (5.30 g, 77.85 mmol, 6 equiv) was stirred for 48 b at RT. The reaction mixture was filtered through a short pad of silica gel, and the product purified by flash chromatography (ether:pentane =1:4) to yield compound 21 (3.99 g, 85%) as a colourless oil. IR (film): $\tilde{v}_{max} = 2956$ (s), 2932 (s), 2888 (m), 2860 (s), 1722 (s), 1473 (m), 1363 (w), 1256 (s), 1102 (s), 837 (s) cm⁻¹; 'H NMR (400 MHz, CDCl₃): $\delta = 3.58$ (t, ³J = 6.5 Hz, 2H, H-6), 2.30 (t, ³J = 7.4 Hz, 2H, H-2), 1.64-1.56 (m, 2H), 1.55-1.48 (m, 2H), 1.38-1.30 (m, 2H, H-3, H-4, H-5), 0.91 (s, 9H, C1-OSirBu), 0.87 (s, 9H, C6-OSirBu), 0.24 (s, 6H, C1-OSiCH₃), 0.02 (t), 32.53 (t), 25.95 (q), 25.55 (q), 25.40 (t), 24.91 (t), 18.33 (s), 17.57 (s), -4.83 (q), -5.32 (q); MS (70 eV, E1): m/z(%): 360 (0.2) [M⁺], 345 (7), 303 (87), 287 (18), 189 (19), 171 (24), 147 (100), 133 (14), 117 (10), 97 (17), 75 (65) [HOSi(CH₃)²], 69 (26); HRMS (E1): calcd for C_{1s}H_{ao}O₃Si; [M⁺ - rBu] 303.1812. found 303.181.

6-(tert-Butyldimethylsilyloxy)hexanonic acid (22) [21]: A solution of 21 (3.25 g, 9.02 mmol) in methanol (130 mL) and THF (44 mL) was mixed with a solution of K₂CO₃ (4.40 g, 31.8 mmol, 3.5 equiv) in water (44 mL) and stirred for 1 h at RT. The solution was concentrated to one quarter of its original volume under reduced pressure, diluted with brine (130 mL) and acidified with a 1 M KHSO, solution to pH 4-5. The solution was extracted with ether (100 mL), the organic layer dried over MgSO₄, and the solvent removed under reduced pressure to give acid 22 $\begin{array}{l} (2.01\ g, 90\%)\ as\ a\ colourless\ oil.\ IR\ (film):\ \tilde{v}_{max}=3038\ (m),\ 2932\ (s),\ 2859\ (s),\ 1712\ (s),\ 1473\ (m),\ 1256\ (s),\ 1102\ (s),\ 837\ (s),\ 776\ (s)\ cm^{-1};\ UV/Vis\ (CH_3CN):\ \lambda_{max}=3038\ (m),\ 2932\ (s),\ 2859\ (s),\ 1712\ (s),\ 1473\ (m),\ 1256\ (s),\ 1102\ (s),\ 837\ (s),\ 776\ (s)\ cm^{-1};\ UV/Vis\ (CH_3CN):\ \lambda_{max}=3038\ (s),\ 1102\ (s)$ (lgc) = 198 nm (2.7), 218 nm (1.9); ¹H NMR (400 MHz, CDCl₃): $\delta = 3.59$ (t, ${}^{3}J = 6.4$ Hz, 2H, H-6), 2.34 (t, ${}^{3}J = 7.5$ Hz, 2H, H-2), 1.68-1.60 (m, 2H), 1.56-1.49 (m, 2H), 1.41-1.33 (m, 2H, H-3, H-4, H-5), 0.87 (s, 9H, SirBu), 0.03 (s, 6H, Si(CH₃)₂); ¹³C NMR (100 MHz, CDCl₃): δ = 180.09 (s), 62.90 (t), 34.05 (t), 32.37 (t), 25.93 (q), 25.31 (t), 24.46 (t), 18.32 (s), -5.33 (q), MS (70 eV, EI): m/z (%): 360 (0.2) [*M*⁺], 345 (7), 303 (87), 287 (18), 189 (19), 171 (24), 147 (100), 133 (14), 117 (10), 97 (17), 75 (85) [HOSi(CH₃)⁺], 69 (26); HRMS (E1): calcd for C₈H₁₇O₃Si [M⁺ - tBu] 189.0947, found 189.094.

6-(tert-Butyldimethylsilyloxy)hexanoyl chloride (23): A solution of acid 22 (500 mg, 2.03 mmol) in benzene (4 mL) was mixed with SOCl₂ (362 mg, 3.04 mmol, 1.5 equiv) and refluxed for 2 h. The mixture was cooled to RT, and the solvent removed under reduced pressure. In order to remove excess SOCl₂ from the mixture, benzene (5 mL) was added and the solvent removed again under reduced pressure to give acid chloride 23 (494 mg, 92%). The product was used directly without further purification.

3-[6-(*tert*-Butyldimethylsityloxy)hexanoyl]-(5)-4-isopropyloxazolidin-2-one (7): To a solution of (4S)-4-isopropyl-2-oxazolidinone (24) [22] (755 mg, 5.85 mmol) in THF (8 mL) at -78 °C was added a solution of *n*BuLi (1.6M in hexane; 4.0 mL, 6.43 mmol, 1.1 equiv). Within 2 min a solution of acid chloride 23 (1.703 g,

6.43 mmol, 1.1 equiv) in THF (7 mL) was added at -78 °C. The mixture was warmed to RT and, after addition of a 1 M solution of K₂CO₃ (11 mL), stirred for 15 min. The mixture was extracted with CH₂Cl₂ (30 mL), the organic layer dried over MgSO4, and the solvent removed under reduced pressure. The crude product was purified by flash chromatography (ether:pentane =1:1) to give compound 7 (1.352 g, 65%) as a colourless oil. IR (film): $\tilde{v}_{max} = 2956$ (s), 2932 (s), 2858 (s), 1785 (s), 1705 (s), 1472 (m), 1388 (s), 1252 (s), 1206 (s), 1101 (s), 837 (s), 776 (m) cm⁻¹; UV/Vis (CH₃CN): λ_{max} (lg ϵ) = 204 nm (3.9); ¹H NMR (400 MHz, CDCl₃): $\delta = 4.44 - 4.39$ (m, 1 H, H-4), 4.26-4.16 (m, 2 H, H-5), 3.58 (t, ${}^{3}J = 6.5$ Hz, 2 H, H-6'), 3.00-2.93 (m, 1 H), 2.87-2.80 (m, 1 H, H-2'), 2.37-2.32 (m, 1 H, C4-CH), 1.69-1.61 (m, 2H), 1.56-1.50 (m, 2H), 1.49-1.35 (m, 2H, H-3', H-4', H-5'), 0.89 $(d, {}^{3}J = 7.2 \text{ Hz}, 3\text{ H}, \text{C4-CH} - CH_{3}), 0.86 (s, 9\text{ H}, \text{SirBu}), 0.84 (d, {}^{3}J = 6.9 \text{ Hz}, 3\text{ H},$ C4-CH-CH'₃), 0.01 (s, 6H, Si(CH₃)₂); ¹³C NMR (100 MHz, CDCl₃): $\delta = 173.22$ (s), 154.02 (s), 63.26 (t), 62.94 (t), 58.32 (d), 35.47 (t), 32.52 (t), 28.32 (d), 25.92 (q), 25.36 (t), 24.18 (t), 18.29 (s), 17.92 (q), 14.61 (q), -5.34 (q); MS (70 eV, EI): m/z (%): 357 (0.06) $[M^+]$, 342 (3) $[M^+ - CH_3]$, 300 (86) $[M^+ - tBu]$, 229 (15), 186 (25), 171 (62), 129 (19), 91 (100); HRMS (EI): calcd for C14H26NO4 [M - 1Bu] 300.1631, found 300.163.

(2S)-3-[6-(tert-Butyldimethylsilyloxy)-2-methylhexanoyl]-(4S)-4-isopropyloxazolidin-2-one (25): A solution of NaHMDS (1.0 M in THF; 1.23 mL, 1.23 mmol, 1.1 equiv) was cooled to -78 °C, and a precooled solution (0 °C) of oxazolidinone 7 (400 mg, 1.12 mmol) in THF (3.5 mL) was added. The reaction mixture was stirred for 30 min at -78 °C, and a solution of MeI (793 mg, 5.59 mmol, 5 equiv) in THF (2 mL) was added. After 4 h of stirring at -78 °C, the mixture was quenched with a saturated solution of NH4Cl (30 mL) and extracted with ether (40 mL). The organic layer was dried over MgSO4, and the solvent removed under reduced pressure. The crude product (15:1 ratio of diastereomers) was purified by flash chromatography (ether: pentane = 1:2) to give pure 25 (328 mg, 82%) as a colourless oil. IR (film): $\bar{v}_{max} = 2958$ (s), 2933 (s), 2859 (m), 1784 (s), 1702 (s), 1463 (m), 1386 (s). 1242 (m), 1205 (s), 1098 (s), 837 (m), 776 (m) cm⁻¹; UV/Vis (CH₃CN): k_{max} (lgc) = 204 nm (4.0); ¹H NMR (400 MHz, CDCl₃): $\delta = 4.43 - 4.39$ (m, 1 H, H-4), 4.25-4.15 (m, 2H, H-5), 3.73-3.68 (m, 1H, H-2'), 3.58-3.54 (m, 2H, H-6'), 2.35-2.30 (m, 1H, C4-CH), 1.72-1.68 (m, 1H), 1.50-1.26 (m, 5H, H-3', H-4', H-5'), 1.17 (d, ${}^{3}J = 6.9$ Hz, 3H, C2'-CH₃), 0.88 (d, ${}^{3}J = 7.0$ Hz, 3H, C4-CH-CH3), 0.86-0.84 (m, 3H, C4-CH-CH3), 0.85 (s, 9H, Si/Bu), 0.01 (s, 6H, Si(CH₃)₂); ¹³C NMR (100 MHz, CDCl₃): $\delta = 177.13$ (s), 153.60 (s), 63.13 (t), 62.95 (t), 58.38 (d), 37.63 (d), 32.83 (t), 32.78 (t), 28.37 (d), 25.92 (q), 23.50 (t), 18.29 (s), 17.89 (q), 17.76 (q), 14.63 (q), -5.33 (q); MS (70 eV, EI): m/z (%): 371 (0.18) [M^+], 356 (3) [$M^+ - CH_3$], 314 (100) [$M^+ - rBu$], 243 (16), 186 (76), 130 (14), 75 (23) [HOSi(CH₁)⁺]; HRMS (EI) calcd for C₁₉H₃₇NO₄Si [$M^+ - tBu$] 314.1788, found 314.178.

(S)-6-(*tert*-Butyldimethylsilyloxy)-2-methylhexane-1-ol (26): A slurry of LAH (1 M in ether; 452 µL, 0.452 mmol, 1 equiv) was added over 40 min by syringe pump to a cooled solution (0 °C) of compound 25 (168 mg, 0.45 mmol) in ether (3 mL). The mixture was quenched by addition of water (17 µL), 15% aqcous NaOH (17 µL) and water (52 µL). The mixture was filtered through a short plug and purified by fash chromatography (ether:pentane = 1:1) to give alcohol 26 (94 mg, 84%) as a colourless oil; $[\alpha]_{0}^{26} = -7.4$ (c = 1.0, CHCl₃); IR (film): $\tilde{v}_{max} = 3348$ (s), 2955 (s), 2931 (s), 2859 (s), 1472 (s), 1388 (w), 1256 (m), 1101 (s), 836 (s) cm⁻¹; ¹H NMR (400 MHz, CDCl₃): $\delta = 3.59$ (t, ³*J* = 6.4 Hz, 2H, H-6), 3.44 (ddd, *J* = 10.4, 6.5, 5.8 Hz, 2H, H-1), 1.62–0.98 (m, 7H, H-2, H-3, H-4, H-5), 0.90 (d, ³*J* = 6.8 Hz, 3H, C2-CH₃), 0.87 (s, 9H, SirBu), 0.03 (s, 6H, Si(CH₃)₂); ¹³C NMR (100 MHz, CD-Cl₃): $\delta = 58.25$ (t), 63.12 (t), 35.72 (d), 33.03 (t), 32.84 (t), 25.94 (q), 23.13 (t), 18.34 (s), 16.51 (q). -5.29 (q); MS (70 eV, EI): m/z (%): 247 (0.7) [M⁺ +H], 189 (6) [M⁺ - /Bu], 143 (6), 115 (9). 105 (27), 97 (70), 75 (57) [HOSi(CH₃)₂⁺], 69 (34), 55 (100); HRMS (EI): calcd for C₁₃H₃₀O₂Si [M⁺ - *i*Bu] 189.1311, found 189.131. Anal. calcd for C₁₃H₃₀O₂Si (246.46): C 63.35%; H 12.27%.

(S)-6-(tert-Butyldimethylsilyloxy)-2-methylhexanal (4): A solution of oxalyl chloride (64 mg, 0.505 mmol, 1.4 equiv) in CH_2Cl_2 (2 mL) was cooled to -78 °C and DMSO (79 mg, 1.01 mmol, 2.8 equiv) was added. After 5 min a solution of alcohol 26 (89 mg, 0.361 mmol) in CH₂Cl₂ (1 mL) was added. The mixture was stirred for 30 min at - 78 °C, and NEt₃ (161 mg, 1.59 mmol, 4.4 equiv) was added. The mixture was stirred for an additional hour at - 30 °C. The reaction mixture was diluted with pentane (5.2 mL) and washed with a 1 M aqueous solution of NaHSO₄ (3.4 mL) and with water (3 \times 3.4 mL). The organic layer was dried over MgSO₄, and the solvent removed under reduced pressure. The crude product was purified by flash chromatography (ether: pentane = 1:2) to give aldehyde 4 (77 mg, 87%) as a colourless oil; $[\alpha]_{D}^{20} = +13.5$ (c = 1.0, CHCl₃); 1R (film); $\tilde{v}_{max} = 2956$ (s), 2932 (s), 2859 (s), 2709 (w), 1730 (s), 1463 (w), 1256 (m), 1100 (s), 837 (s), 776 (m) cm⁻¹; ¹H NMR (400 MHz, CDCl₃): $\delta = 9.60$ (d, ³J = 2.0 Hz, 1 H, H-1), 3.59 $(t, {}^{3}J = 6.4 \text{ Hz}, 2\text{ H}, \text{H-6}), 2.35 - 2.30 \text{ (m, 1 H, H-2)}, 1.74 - 1.67 \text{ (m, 1 H)}, 1.55 - 1.34$ (m, 5H, H-3, H-4, H-5), 1.08 (d, ${}^{3}J$ = 7.2 H2, 3H, C2-CH₃), 0.87 (s, 9H, SirBu), 0.02 (s, 6H, Si(CH₃)₂); 13 C NMR (100 MHz, CDCI₃): δ = 205.24 (d), 62.81 (t), 46.30 (d), 32.73 (t), 30.25 (t), 25.93 (q), 23.25 (t), 18.33 (s), 13.25 (q), -5.32 (q); MS(70 eV, EI): m/z (%): 245 (1.1) [M⁺ + H], 243 (1.0) [M⁺ - H], 227 (5), 203 (38), 185 (100), 143 (12), 131 (7), 101 (8), 83 (26), 75 (62) [HOSi(CH₃)⁺₂], 55 (22).

1-(tert-Butyldimethylsilyloxy)-4-methylpent-4-en-3-ol (27): To a suspension of Mg (700 mg, 28.8 mmol, 1.3 equiv) in THF (1.5 mL) was added 2-bromopropene (0.2 mL, 2.3 mmol, 0.1 equiv). After the reaction had started a solution of 2-bromopropene (2.5 mL, 28.9 mmol, 1.3 equiv) in THF (10 mL) was slowly added under ice-cooling until all the magnesium was dissolved. A solution of 5 (4.136 g, 22.0 mmol) in THF (10 mL) was added, and the mixture stirred for 20 h at RT. The mixture was poured into a saturated aqueous solution of NH₄Cl (200 mL) and stirred for 10 min. The mixture was extracted four times with ether (50 mL), and the combined organic layers were dried over MgSO4. The solvent was removed under reduced pressure, and the crude product purified by flash chromatography (ether: pentane = 1:6) to give 27 (4.462 g, 88%) as a colourless oil. IR (Film): $\tilde{v}_{max} = 3425$ (brs), 3088 (w), 2956 (vs), 2930 (vs), 2886 (s), 2859 (s), 1652 (w), 1473 (m), 1389 (m), 1256 (s), 1098 (vs), 939 (m), 899 (m), 836 (vs), 777 (s) cm⁻¹; ¹H NMR (400 MHz, CDCl₃): δ = 5.01 (m, 1 H, H-5), 4.84 (m, 1 H, H'-5), 4.24 (m, 1 H, H-3), 3.86 (ddd, J = 10.1, 5.8, 4.6 Hz, 1 H, H-1), 3.78 (ddd, J = 10.1, 7.3, 4.6 Hz, 1 H, H'-1), 3.34 (d, ${}^{3}J = 3.1$ Hz, 1 H, OH), 1.78-1.72 (m, 3 H, C4-CH₃), 0.89 (s, 9H, SirBu), 0.07, 0.06 (2 s, 6H, Si-CH₃ and Si-CH₃); ¹³C NMR (100 MHz, CDCl₃): δ = 147.10 (s), 110.39 (t), 75.21 (d), 62.17 (t), 36.79 (t), 25.89 (q), 18.41 (q), 18.17 (s), -5.49 (q), -5.53 (q); MS (PCI,NH₃); m/z (%) = 248 (3) [$M + NH_4^+$], 231 (94) [$M + H^+$], 213 (100) [$M^+ - OH$], 132 (5) [TBDMSO + H⁺]. 92 (9); Anal. calcd for $C_{12}H_{26}O_2Si$ (230.43): C 62.55%; H 11.37%. Found: C 62.28%; H 11.32%

(S)-1-(tert-Butyldimethylsilyloxy)-4-methylpent-4-en-3-ol (11): To a solution of 27 (800 mg, 3.47 mmol) and (-)-diisopropyltartrate (244 mg, 1.04 mmol, 0.3 equiv) in CH2Cl2 (14 mL) were added powdered and freshly activated molecular sieves 4 Å (250 mg). As internal GC standard n-decane (140 µL) was added. The mixture was cooled to -20 °C. Titanium(1v) isopropylate (197 mg, 0.694 mmol, 0.2 equiv) was added with stirring. After 30 min an aliquot of ca. 4 drops was removed, mixed with ether (0.15 mL) at 0 °C and quenched into an aqueous solution of FeSO4 and citric acid to provide a GC t_0 sample. The reaction mixture was then treated with a solution of tert-butyl hydroperoxide (3M in isooctane; 1.07 mL, 2.43 mmol, 0.7 equiv). It was stirred at -22 °C and worked up after 50% conversion (46 h) by quenching with 10 mL of an aqueous solution containing 3.3 g of $FeSO_4 \cdot 7 H_2O$ and 1.1 g of citric acid monohydrate. The mixture was stirred vigorously without cooling for 30 min, extracted three times with CH_2Cl_2 (30 mL) and washed with brine (50 mL). The combinded organic layers were dried over MgSO4. The crude product was purified by flash chromatography (ether: pentane = 1:6) to yield 11 (274 mg. 46%) as a colourless oil. The enantiomeric excess (ee) was determined by analysis of the (+)-Mosher ester of 11. $[\alpha]_D^{20} = -4.6 (c = 1, \text{CHCl}_3)$; 80 % ee. The absolute configuration of 11 was determined by the method of Mosher [14,15].

(S)-3-Benzyloxy-1-(tert-butyldimethylsilyloxy)-4-methyl-4-pentene (28): Benzyl bromide (4.15 mL, 34.9 mmol, 25 equiv) was added at 0 °C to a suspension of potassium hydride (35% in mineral oil: 192 mg, 1.67 mmol, 1.2 equiv) in THF (4.2 mL). Alcohol 11 (322 mg, 1.40 mmol) and tetra-n-butylammonium iodide (8 mg, 21 µmol, 0.015 equiv) in THF (1 mL) were added with stirring. After 15 min the mixture was warmed to RT and stirred for an additional 41 h. The reaction mixture was quenched with an aqueous saturated solution of NH₄Cl (22 mL), extracted twice with ether (30 mL), washed with brine (30 mL), and dried over MgSO4. The solvent and excess benzyl bromide were removed under reduced pressure, and the crude product was purified by flash chromatography (ether: petroleum ether = 1: 80) to give 28 (297 mg, 66%) as a colourless oil. IR (Film): $\tilde{v}_{max} = 3070$ (w), 3033 (w), 2955 (vs), 9292 (vs), 2884 (s), 2858 (vs), 1650 (w), 1472 (m), 1389 (m), 1361 (m), 1256 (s), 1096 (vs), 939 (m), 902 (m), 835 (vs), 776 (s), 733 (m), 697 (s) cm⁻¹; UV/Vis (CH₃CN): λ_{max} (lg ϵ) = 210 nm (sh, 1.9); ¹H NMR (400 MHz, CDCl₃): $\delta = 7.33 - 7.21$ (m, 5H, Ar-H), 4.94 (m, 2H, H-5 und H'-5), 4.47 (d, ${}^{2}J = 11.6 \text{ Hz}, 1 \text{ H}, \text{ Ar-CHH'O}$, 4.23 (d, ${}^{2}J = 11.6 \text{ Hz}, 1 \text{ H}, \text{ Ar-CHH'O}$), 3.92 (dd, ${}^{3}J = 8.1, 5.3$ Hz, 1 H, H-3), 3.68 (ddd, J = 10.1, 7.5, 6.0 Hz, 1 H, H-1), 3.62 (ddd, J = 10.1, 6.0, 6.0 Hz, 1 H, H'-1), 1.90 - 1.82 (m, 1 H, H-2), 1.71 - 1.64 (m, 1 H, H'-2), 1.70 (m, 3H, C4-CH₃), 0.86 (s, 9H, SitBu), 0.02, 0.01 (2 s, 6H, Si-CH₃ and Si-CH'₃); ¹³C NMR (100 MHz, CDCl₃): δ = 144.70 (s), 138.87 (s), 128.33 (d), 127.78 (d), 127.40 (d), 113.54 (t), 80.03 (d), 70.07 (t), 59.71 (t), 37.18 (t), 25.97 (q), 18.30 (s), 16.75 (q), -5.28 (q), -5.31 (q); MS (EI): m/z (%) = 195 (23), 165 (21), 157 (7), 135 (8), 105 (6), 91 (100) [C₇H⁺₇], 75 (14) [C₂H₇OSi⁺], 57 (5) [/Bu⁺]; HRMS (NCI, NH₃): calcd for $C_{19}H_{32}O_2Si [M - H^-] 319.2093$, found 319.209.

(S)-3-Benzyloxy-5-(*tert*-butyldimethylsilyloxy)-pentan-2-one (9): Alkene 28 (200 mg. 0.624 mmol) was added to a mixture of THF (8 mL) and water (8 mL). A mixture of OsO₄ (2.5% in *tert*-butanol; 127 mg, 12.5 µmol, 0.02 equiv) and THF (8 mL) was added. The mixture was stirred for 3 min, and NaIO₄ (400 mg, 1.87 mmol, 3.0 equiv) was added. After 22 h of stirring at RT, NaIO₄ (133 mg, 0.624 mmol, 1 equiv) was added. After being stirred for 40 h at RT, the reaction mixture was poured into ether (20 mL) and diluted with water (5 mL). The mixture was surfacted twice with ether (20 mL), the combined organic layers were dried over MgSO₄, and the solvent was removed under reduced pressure. The crude product was purified by flash chromatography (ether: pentane = 1:8) to give 9 (146 mg, 73%) as a colourless oil. IR (film): $\tilde{v}_{max} = 3065$ (w), 3032 (w), 3008 (w), 2956 (vs), 2929 (vs), 2884 (s), 2857 (vs), 1718 (vs), 1498 (w), 1472 (m), 1420 (w), 1407 (w), 1390 (m), 1256 (s), 1098 (w), 1036(m), 1006(w), 836(s) cm⁻¹; UV/Vis(CH₁CN): λ_{max} (lge) = 206 nm (sh, 2.9); ¹H NMR (400 MHz, CDCl₃): $\delta = 7.37-7.26$ (m, 5H, Ar-H), 4.58 (d, ²J = 11.5 Hz,

1H, Ar-CHH'O), 4.44 (d, ²J = 11.5 Hz, 1H, Ar-CHH'O), 3.98 (dd, ³J = 7.8, 4.9 Hz, 1H, H-3), 3.74-3.71 (m, 2H, H-5), 2.18 (s, 3H, H-1), 1.93-1.81 (m, 2H, H-4), 0.87 (s, 9H, SirBu), 0.03 (2s, 6H, Si-CH₃ and Si-CH₃); ¹³C NMR (100 MHz, CDCl₃): δ = 211.00 (s), 137.67 (s), 128.51 (d), 127.94 (d), 127.90 (d), 82.00 (d), 72.59 (t), 58.68 (t), 35.23 (t), 25.94 (q), 25.68 (q), 18.30 (s), -5.38 (q), -5.43 (q); MS (PCI, NH₃): m/z (%) = 340 (23) [M + NH₄]⁺, 323 (100) [M + H⁺], 233 (4), 191 (14) [M⁺ - TBDMSO], 108 (9), 91 (3) [C₇H⁺]; HRMS (NCI, NH₃): calcd for C₁₈H₃₀O₃Si [M - H⁻] 321.1886, found 321.188.

4-Bromomethyl-2-methylthiazole (30): To a solution of **29** (484 mg, 3.75 mmol) in ether (8 mL) was added under stirring triphenyl phosphine (1.376 g, 5.24 mmol, 1.4 equiv) and tetrabromomethane (1.740 g, 5.24 mmol, 1.4 equiv). The mixture was stirred for 16 h at RT, filtered and washed with ether (30 mL). The solvent was removed under reduced pressure, and the crude product was purified by flash chromatography (ether:pentane =1:5) to yield **30** (401 mg, 56%) as a greenish yellow oil. IR (film): $\tilde{\nu}_{max}$ = 3465 (w), 3406 (w), 3106 (m), 3043 (s), 2979 (vs), 2847 (w), 1568 (w), 1487 (s), 1463 (m), 1375 (m), 1342 (s), 1231 (s), 1194 (m), 1139 (m), 845 (m), 747 (s), 614 (m) cm⁻¹; UV/Vis (CH₃CN): λ_{max} (Igc) = 216 nm (sh, 2.9), 240 nm (sh, 2.7); ¹H NMR (400 MHz, CDCl₃; TMS): δ = 7.14 (s, 1H, H-5), 4.54 (s, 2H, C4-CH₂Br), 2.71 (s, 3H, C2-CH₃); ¹³C NMR (100 MHz, CDCl₃): δ = 1661 (s), 151.63 (s), 117.25 (d), 27.11 (t), 19.25 (q); MS (EI): m/z (%) = 191/193 (11/11) [M^+], 112 (100) [M^+ - Br], 71 (47), 69 (12), 45 (15) [HCS⁺]; HRMS (EI): calcd for C₃H₆BrNS 190.9404, found 190.940.

Diethyl (2-methylthiazol-4-yl)methanephosphonate (10): A mixture of 30 (150 mg, 0.78 mmol) and triethyl phosphite (0.3 mL, 1.75 mmol, 2.2 equiv) was heated for 1.5 h at 160 °C. The reaction mixture was cooled and excess triethyl phosphite was removed under reduced pressure. The crude product was purified by flash chromatography (methanol: ether = 1:19) to give 10 (173 mg, 89%) as a colourless oil. 1R (Film): $\tilde{v}_{max} = 3455$ (s br), 2986 (s), 2927 (m), 2909 (m), 1655 (w); 1521 (m), 1444 (w), 1395 (w), 1323 (w), 1244 (s), 11187 (m), 1164 (m), 1053 (vs), 1026 (vs), 968 (s) cm⁻¹; ¹H NMR (400 MHz, CDCl₃, TMS): $\delta = 7.06$ (d, ⁴J(H,P) = 3.9 Hz, 1 H, H-5), 4.09 (dq, ${}^{3}J(H,H) = 7.0$ Hz, ${}^{3}J(H,P) = 7.8$ Hz, 4H, PO-CH₂-CH₃), 3.35 (d, $^{2}J(H,P) = 21.4 \text{ Hz}, 2 \text{ H}, P-CH_{2}-), 2.69 \text{ (s, 3 H, C2-CH}_{3}), 1.29 \text{ (t, }^{3}J(H,H) = 7.0 \text{ Hz},$ 6H, O-CH₂-CH₃); ¹³C NMR (100 MHz, CDCl₃): $\delta = 165.44$ (s), 145.96 (ds, ${}^{2}J(C,P) = 8.2 \text{ Hz}$, 115.67 (dd, ${}^{3}J(C,P) = 7.4 \text{ Hz}$), 62.19 (dt, 2 C, ${}^{2}J(C,P) = 6.4 \text{ Hz}$), 29.35 (dt, ${}^{1}J(C,P) = 141$ Hz), 19.05 (q), 16.35 (dq, 2 C, ${}^{3}J(C,P) = 6.0$ Hz); ${}^{31}P$ NMR (81 MHz, CDCl₃, H₃PO₄ ext.): $\delta = 26$ (s): MS (70 eV, EI): m/z (%) = 249 (45) [M^+], 221 (6) [$M^+ - C_2H_4$], 204 (8) [$M^+ - OEt$], 176 (9), 175 (10), 152 (12). 140 (12), 126 (23), 113 (100) $[C_{s}H_{7}NS^{+}]$, 112 (38) $[C_{s}H_{6}NS^{+}]$, 81 (13), 71 (28), 45 (15)

(S,AE)-3-Benzyloxy-1-(tert-butyldimethylsilyloxy)-4-methyl-5-(2-methylthiazol-4-yl)pent-4-ene (8): A solution of 10 (33 mg, 132 µmol) in THF (2 mL) was cooled to - 78 °C, and nBuLi (15% in hexane; 78 µL, 125 µmol, 0.95 equiv) added. The mixture was stirred for 45 min. A solution of methyl ketone 9 (35 mg, 109 µmol) in THF (1 mL) was added at -78 °C. The reaction mixture was warmed slowly to RT, stirred for 40 h, quenched with a saturated solution of NH₄Cl (10 mL), extracted three times with ether (15 mL) and washed with brine (30 mL). The combined organic layers were dried over MgSO4. The solvent was removed under reduced pressure, and the crude product purified by flash chromatography (dichloromethane:pentane = 1:1) to give 4 (17 mg, 38%) as a colourless oil; $[\alpha]_{D}^{20} = -9.5 (c = 1.0, \text{CDCl}_3)$. IR (film): $\hat{v}_{max} = 3064 (w), 3031 (w), 2955 (vs), 2928$ (vs), 2883 (s), 2857 (s), 1506 (m), 1471 (m), 1463 (m), 1455 (m), 1388 (m), 1361 (w), 1256 (s), 1183 (m), 1094 (vs), 1028 (m), 940 (w), 835 (vs), 776 (s), 733 (m), 697 (m) cm⁻¹; ¹H NMR (400 MHz, CDCl₃): $\delta = 7.29 - 7.18$ (m, 5H, Ar-H), 6.93 (s, 1 H, H-5'), 6.49 (brs, 1 H, H-5), 4.47 (d, ${}^{2}J = 11.8$ Hz, 1 H, Ar-CHH'O), 4.24 (d, ^{2}J = 11.8 Hz. 1 H, Ar-CH*H*'O), 3.99 (dd, ^{3}J = 8.3, 5.0 Hz. 1 H, H-3), 3.69 (ddd, J = 10.0, 7.7, 5.6 Hz, 1 H, H-1), 3.62 (ddd, J = 10.0, 5.8, 5.8 Hz, 1 H, H'-1), 2.67 (s, 3H, C2'-CH₃), 1.99 (d, ⁴J = 1.2 Hz, 3H, C4-CH₃), 1.93-1.85 (m, 1H, H-2), 1,76-1.69 (m, 1 H, H'-2), 0.83 (s, 9 H, SitBu), -0.02 (2 s, 6 H, Si-CH₃ and Si-CH'₃); ¹³C NMR (100 MHz. CDCl₃): $\delta = 164.4$ (s), 152.90 (s), 139.74 (s), 138.84 (s), 128.33 (d), 127.77 (d), 127.41 (d), 121.33 (d), 115.67 (d), 82.00 (d), 70.30 (t), 59.69 (t), 37.58 (i). 25.98 (q), 19.26 (q), 18.30 (s), 13.44 (q), -5.25 (q), -5.31 (q); MS (70 eV, EI): m/z (%) = 417 (9) [M^+], 360 (37) [$M^+ - t$ Bu], 326 (12) [$M^+ - C_7H_7$], 254 (15), 226 (13), 194 (2 165 (26), 140 (27), 91 (100) [C₇H⁺], 89 (17), 73 (21), 57 (6) [*t*Bu⁺]; HRMS (EI): calcd for C23H35NO2SSi 417.2158, found 417.215. Anal. calcd for C23H35NO2SSi (417.69): C 66.15%; H 8.45%; N 3.36%; S 7.66%. Found: C 66.48%; H 8.44%; N 3.19%; S 7.73%.

Acknowledgments: This work was supported by the Fonds der Chemischen Industrie. We thank the Schering AG (Berlin) for financial support and generous gifts of chemicals.

Received: August 14, 1996 [F 444]

- [2] D. Schinzer, Epothilones-New Promising Microtubule-Stabilizing Natural Products with Taxol-Like Biological Activity, Eur. Chem. Chron. 1996, 1, 7-10.
- [3] G. Höfle, private communication, 1996.

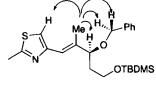
— 1481

^[1] G. Höfle, N. Bedorf, H. Steinmetz, D. Schomburg, K. Gerth, H. Reichenbach Angew. Chem. 1996, 108, 1671-1673; Angew. Chem. Int. Ed. Engl. 1996, 35, 1567-1569.

FULL PAPER

- [4] D. M. Bollag, P. A. McQueney, J. Zhu, O. Hensens, L. Koupal, J. Liesch, M. Goetz, E. Lazarides, C. M. Woods, Cancer Res. 1995, 55, 2325-2333.
- [5] P. G. McDougal, J. G. Rico, Y. Oh, B. D. Condon, J. Org. Chem. 1986, 51, 3388-3390.
- [6] A. Jenmalm, W. Berts, Y. Li, K. Luthmann, I. Csöregh, U. Hacksell, J. Org. Chem. 1994, 59, 1139-1148.
- [7] H. C. Brown, P. K. Jadhav, Tetrahedron Lett. 1984, 25, 1215-1218; P. K. Jadhav, K. S. Bhat, P. Thirumalai, H. C. Brown, J. Org. Chem. 1986, 51, 432-439; H. C. Brown, M. C. Desai, P. K. Jadhav, ibid. 1982, 47, 5065-5069; H. C. Brown, B. Singaram, ibid. 1984, 49, 945-947.
- [8] W. P. Griffith, S. V. Ley, G. P. Whitcombe, A. D. White, J. Chem. Soc. Chem. Commun. 1987, 1625-1627.
- [9] G. Wulff, W. Krüger, G. Röhle, Chem. Ber. 1971, 104, 1387-1399; E. J. Corey, A. Venkanteswarlu, J. Am. Chem. Soc. 1972, 94, 6190-6191.
- 10] A. González, Synth. Commun. 1991, 21, 1353-1360.
- [11] D. A. Evans, A. E. Weber, J. Am. Chem. Soc. 1986, 108, 6757-6761.
- [12] R. Dhal, Y. Barry, E. Brown, Bull. Soc. Chim. Fr. 1987, 3, 473.
- [13] Y. Gao, R. M. Hanson, J. M. Klunder, S. Y. Ko, H. Masamune, K. B. Sharpless, J. Am. Chem. Soc. 1987, 109, 5765-5780.

- [[14] J. A. Dale, H. S. Mosher, J. Am. Chem. Soc. 1973, 95, 512-519.
- [15] I. Ohtani, T. Kusumi, Y. Kashman, H. Kakisawa, J. Am. Chem. Soc. 1991, 113, 4092-4096.
- [16] M. Kalesse, unpublished results, 1996.
- [17] A. J. Y. Lan, R. O. Henckeroth, P. S. Mariano, J. Am. Chem. Soc. 1987, 109, 2738-2745.
- [18] C. Bellucci, F. Gualtieri, S. Scapecchi, E. Teodori, Il Farmaco, 1989, 44, 1167-1191.
- [19] J. Drew, M. Letellier, P. Morand, A. G. Szabo, J. Org. Chem. 1987, 52, 4047-4052.
- [20] The structure of 8 is unambiguously confirmed by the NOE relation-Scheme 7. ships shown in Scheme 7 (see also ref. [1]).



- [21] D. R. Morton, J. L. Thompson, J. Org. Chem. 1978, 43, 2102-2106.
- [22] A. Correa, J.-N. Denis, A. E. Greene, Synth. Commun. 1991, 21(1), 1-9.